HEPATITIS B ELIMINATION INALASKA

Lisa Townshend-Bulson, RN, MSN, FNP-C Liver Disease and Hepatitis Program Alaska Native Tribal Health Consortium Anchorage, Alaska USA

Goals of My Lecture

• Highlight the Alaska program to demonstrate that elimination of hepatitis B transmission in all infants and children is feasible



WHO Goals for HBV Elimination

	Indicator	2015 Baseline	2020 Target	2030 Target	Achievable ?
Hepatitis B Vaccination	3 Dose coverage in infancy	84%	90%	90%	Yes
Prevention Perinatal Transmission	Birth Dose Coverage	39%	50%	90%	Likely
Blood Safety Injection Safety	Donations Screened Proportion of Usafe Injections	97% 5%	95% 0%	100% 0%	Yes Yes
Harm Reduction	Syringes and Needle Exchange per PWID*	27	200	200	Likely
Testing Services	% with HBV diagnosed	9%	30%	90%	Will need a Massive Effort and Funding Support
Treatment	% Diagnosed with HBV on Treatment	7%	Not specified	80%	Massive Support Needed

Alaska Experience: The two goals for newborn and infant vaccination are achievable



Global Elimination of HBV: Steps involved

• Preventing Transmission

- Universal vaccination including birth dose
 - Will reduce transmission at birth from HBsAg-positive mother with high viral load from 90% to <10%
 - Adding HBIG will further reduce transmission to < 5%
 - Adding antiviral therapy if HBsAg+ mother has >200,000 IU/ml HBV will theoretically completely prevent transmission*
- Detection of all persons with HBV
- Cure of all infected patients

*Brown S, McMahon BJ, Lok ASSF et all Hepatology 2016;63:319-333



Hepatitis B in Alaska Native People

- Studies in the 1970s found high rates of acute and chronic HBV infection in Alaska Native People western Alaska. This was the only identified US born population with endemic HBV
 - High rates of HCC were found in infected persons including children
- Subsequent studies showed five different HBV genotypes were found in this population: A2, B6, C2, D2,3 and F1
- Transmission was predominately perinatal in NW Alaska where HBV genotype C predominated and horizontal in SW Alaska where the other genotypes were found



History of Prevention of Perinatal Transmission in Alaska Native People

- 1980: Universal screening of pregnant women instituted at the Alaska Native Medical Center (ANMC) in Anchorage and Bethel Alaska
 - Infants of HBsAg-positive mothers received 3 doses of HBIG starting in the delivery room and at 3 and 6 months
 - Addition of hepatitis B vaccine starting at 3 months in 1981
 - In 1982 1st dose of vaccine given at birth along with HBIG; HB vaccine continued at 1 and 6 months and subsequent doses of HBIG dropped
 - In 1983 Universal statewide HB vaccine instituted starting birth; HBIG at birth also given to HBsAg-positive mothers
 - In 1990 despite HB vaccine and HBIG given right at birth, 2 infants of HBeAg+ mothers acquired HBV and became chronically infected
 - 1991: lamivudine and later TDF was added for mothers who were HBeAg+ in addition to vaccines at birth



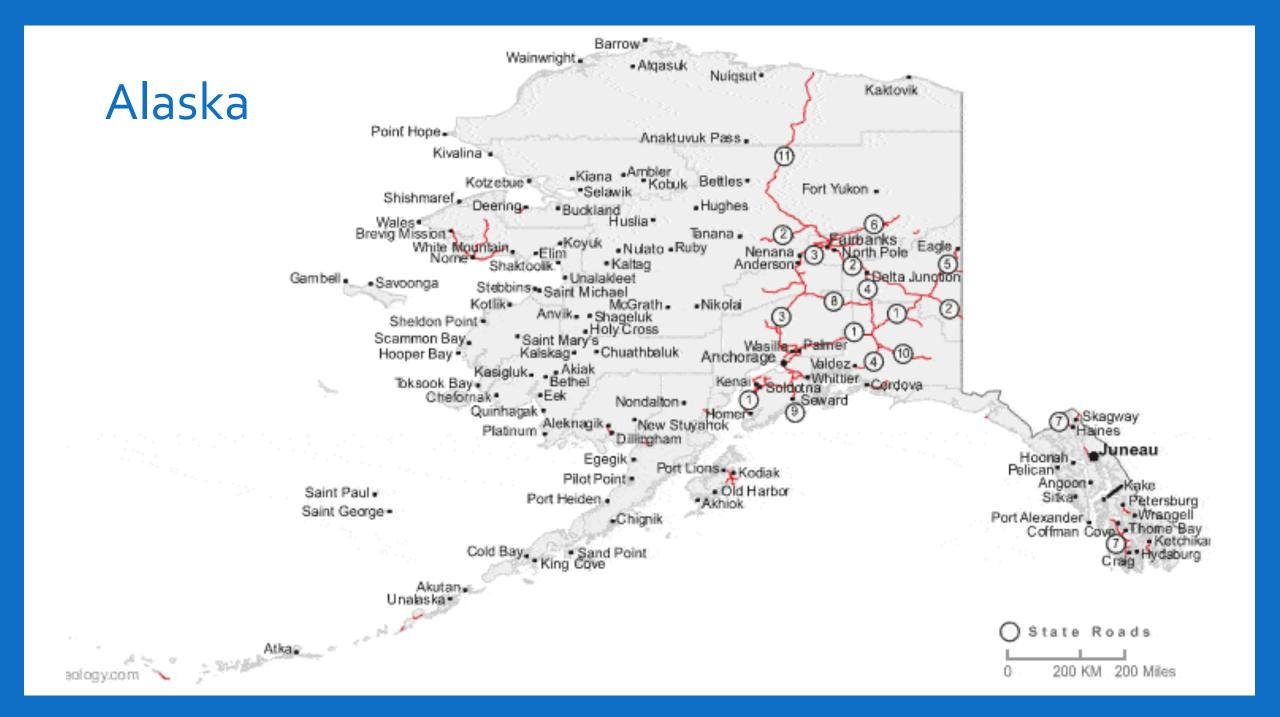
Alaska Native Hepatitis B Program

- Universal HBV newborn vaccination starting at birth introduced in 1983
- Screening and catch-up vaccination of children and adults: 1983-1988
 - 53,000 persons screened; ³/₄ of population, 90% in endemic areas of western Alaska







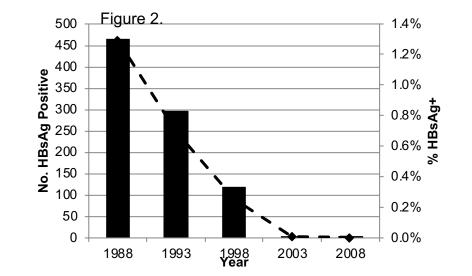


Alaska Native Hepatitis B Program continued

- No new cases of acute HBV in AN children since mid 1990's
- No more AN children < age 20 have chronic HBV infection
- Rates of liver cancer in children which were highest reported in world have fallen to zero since mid 1990's

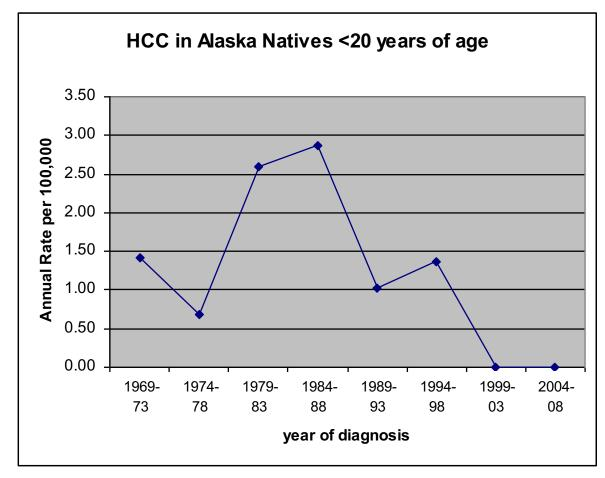


Number of HBsAg-positive Alaska Native Children Under 20 Years of Age: 1988-2008



As of 2013, there are no Alaska Native children known to be HBsAg-positive



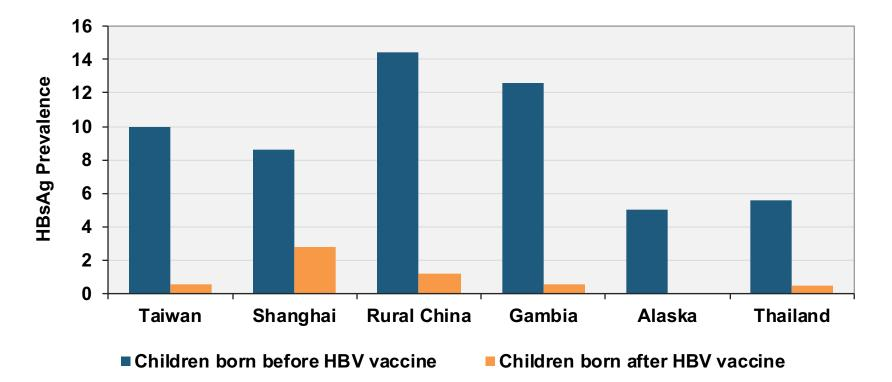


p value for trend = 0.002

Hepatology 2011;54:801-7



Prevalence of Chronic Hepatitis B Virus Infection Has Markedly Declined Among Children Before and After HBV Vaccine Introduction



Van Damme P, Ward JW, Wiersma S, Shoval D, Zanetti A. Hepatitis B vaccine. In Plotkin SA, Orenstein WA, Offit PA eds. *Vaccines*, 6th Edition. London: Elsevier Health Sciences; 205-234.

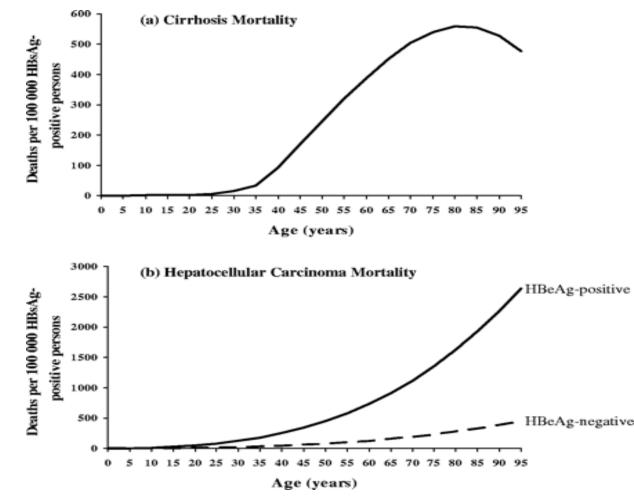


Impact of Reduction of Prevalence of HBV in Children on the Incidence of HCC

- 3-4 decade lag time in overall reduction of HCC incidence in countries once successful vaccination programs in newborns have been introduced
- During this time, any reduction in incidence of HCC will take:
 - Identification of persons with chronic HBV
 - Linking those with chronic HBV to care
 - Identifying candidates meeting guidelines for care
 - Regular surveillance for HCC based on Guidelines recommendations



Mathematical Model: Age-specific hepatitis B-related cirrhosis and HCC mortality



Goldstein Int J Epidemiol 2005;34;1329-39



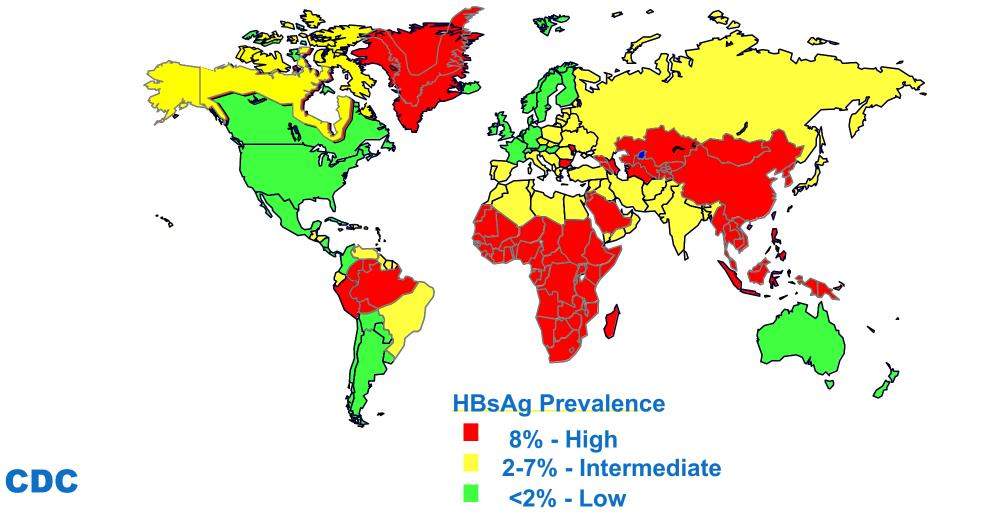
Identifying Persons with HBV in US

- Highest risk is from persons born in countries with prevalence of HBsAg > 2%
- These persons should be screened as per CDC and AASLD guidelines and if positive, linked to care
- HBsAg-positive persons need lifelong monitoring and antiviral therapy if they meet AASLD guideline 2016/guidance 2018

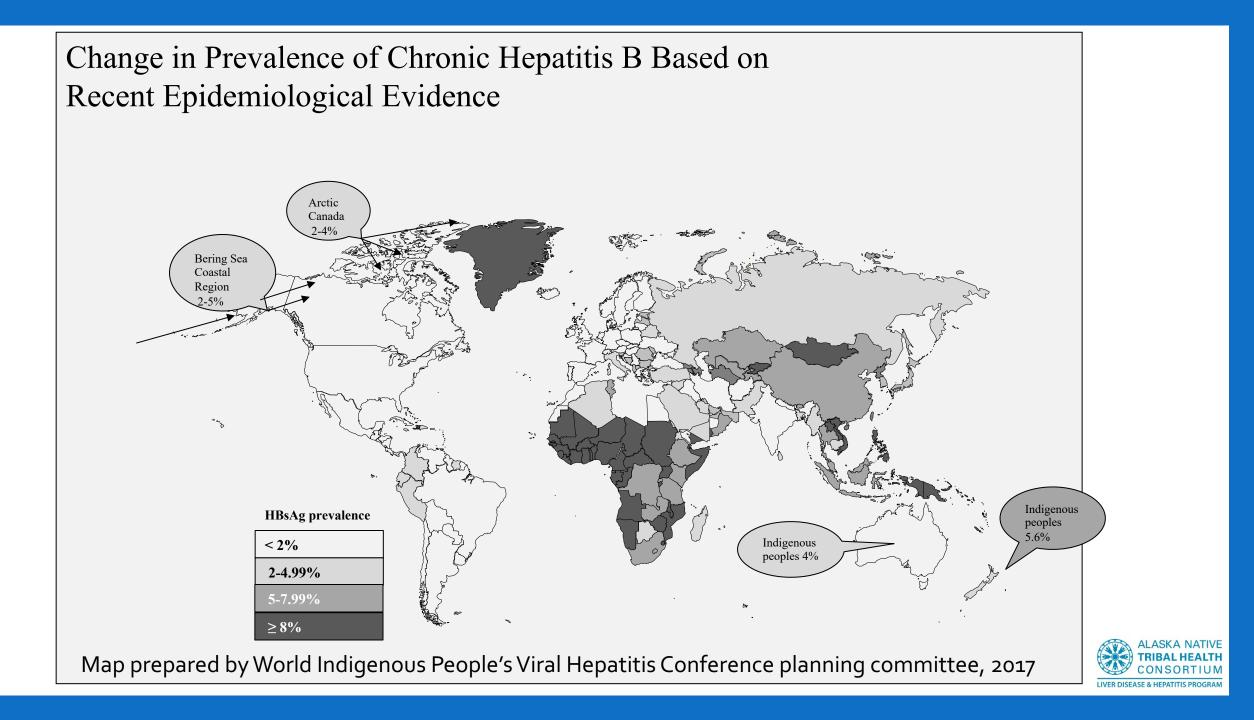
Terrault NA, Bzowej NH, Chang KM et al et al. Hepatology 2016;63:261-83 Terrault NA, Lok ASF, McMahon BJ et al. Hepatology 2018;



Geographic Distribution of Chronic HBV Infection







HCC in Persons under Recommended Age for Surveillance:

- AASLD Guidelines recommend surveillance with 6 month liver US in Asian or black males >40 and Asian females >50 plus those with family history of HCC, persons with HDV, and those with cirrhosis.
- AASLD guideline says HCC surveillance is cost-effective if incidence of HCC is > 0.2%/year
- Retrospective analysis of prospective 30 year surveillance for HCC 1983-2012 using AFP: 1083 persons followed
 - SEER NIH Cancer Registry also queried during this period
- HCC incidence calculated using Poisson Regression



Demographics, outcomes, and person-years of follow-up by genotype (Alaska, 1983-2012)

	Genotype					
Characteristics	А	В	С	D	F	Overall
HBV	154	45	74	650	217	1142
Median age entry†	24.5	52.5	24.2	21.2	17.6	25.9
HCC	5	0	10	6	22	43
Median age HCC	59.8		59.2	54.2	23.0	44.7
Deaths	44	26	27	185	64	346
Median age death	53-5	77.4	61.9	56.4	39.9	56.4
Total pyrs at risk^	3884	917	1813	15933	5183	27729
Median	29.1	20.6	27.0	29.1	29.8	29.1

*Entry into study is 3/1/1983 or date of first HBsAg positive test.

^Person years at risk is period from entry into study to HCC diagnosis, death, or end of study period on 12/31/2012.

Gounder PP et al. Int J Circ Health 2016 Jan;75(1):31115



	Aujusteu odus ratios, ACC (Alaska, 1903-2012)			
		Incidence**		НСС
		incluence	$aOR^{\dagger\dagger}$	95% CI
	Age Group (yea	rs)*	<i>p=</i>	0.043
	<40	1.05	1.0	
	40-60	1.43	2.25	(0.99, 5.12)
	≥60	3.75	2.81	(0.99, 7.96)
	Sex		p=0.0	089
	Female	e 0.99	1.0	
	Male	e 1.81	1.83	(0.91, 3.65)
	HBV Genotype		<u></u> р<о.	001
Gounder PP et al.	B/D	0.38	1.0	
	A	1.29	4.05	(1.21, 13.6)
	C	5.52	18.1	(6.29, 52.1)
Int J Circ Health 2016 Jan;75(1):31115	F	4.24	14.6	(5.74, 36.9)

Adjusted odds ratios, HCC (Alaska, 1983-2012)

*C.I. Confidence Interval. **aOR = adjusted odds ratio, controlling for age, sex, and HBV genotype. *HCC age represents age at entry into study. **HCC incidence is per 1000 personyears at risk

KA NATIVE

LIVER DISEASE & HEPATITIS PROGRAM

Incidence of HCC by HBV Genotype in Alaska Native Young Persons

Genotype	Number of Cases	Incidence/1000 persons years
A	2	0.77
В	0	0.0
C	0	0.0
D	2	0.17
F	19	4.31
Total	23	1.01

Genotype F vs all other known: 17.2 (5.7-69.5) p<0.001

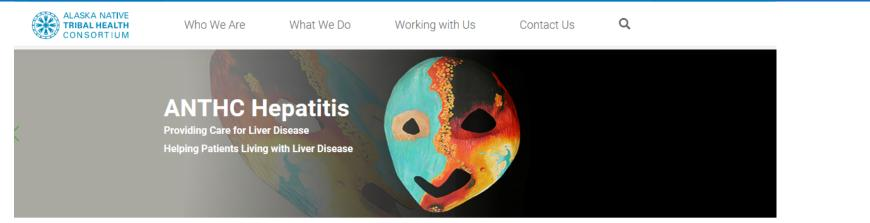
Ching LK et al. Liver Int 2016 Oct;36(1): 1507-15.



Conclusions

- All pregnant females should be tested for HBsAg and if positive, for HBV DNA
- All newborns, regardless of mothers HBV status should receive hepatitis B vaccine starting at birth plus 2-3 more doses in infancy
- Newborns of HBsAg-positive mothers should receive hepatitis B vaccine and HBIG at birth, in the delivery room/no later than 4 hours after delivery plus 2-3 more doses in infancy
- HBsAg-positive mothers with HBV DNA level >200,000 IU/ml should receive antiviral therapy in the 3rd trimester and for 4-6 weeks post partum
- All persons in the US born in a country endemic for HBV should be screened for HBsAg and if positive, linked to lifelong care and treatment





. . .

Liver Disease & Hepatitis Program

Our mission is to conduct activities that will serve to improve the health of Alaska Native and American Indian persons who either have or are at risk of getting viral hepatitis or other liver diseases



2018

A Chronic Disease You Can **Cure Conference** AK CURE HCV Conference



About Our Program Services, clinic location and publications



for Patients Hepatitis is a disease characterized by inflammation of the liver



for Providers coping with Hepatitis

www.anthc.org/hep



Denali







